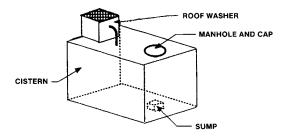
Cleaning a Cistern

• A cistern needs to be cleaned and disinfected before you use it.



• Clean out all dirt resulting from building the cistern.




• Scrub the inside with 1/4 cup of 5% chlorine bleach mixed in 10 gallons of water.


CAUTION: Make sure air can get in and out of the cistern so the workers inside are not overcome by the bleach fumes.



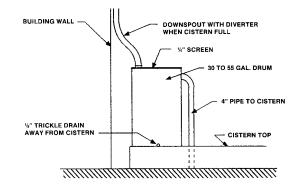
 Hose down the inside until you no longer smell bleach and then drain the cistern.



• Repeat this cleaning at least every five years. Clean the cistern more often if you heat with wood or coal, or if you have a lot of leaves on the roof.



 Clean gutters, downspouts, the roof washer and sand filter often.



Disinfecting a Cistern

If bacteria is found in your cistern water you have two choices:

1. Chlorine pump treatment

- Inserts chlorine into the water as the water enters the house.
- It takes 5 minutes of contact time to kill the bacteria. A long pipe or storage tank is needed between the point where the chlorine goes into the water and the point where the water is used.
- Chlorine may leave a taste in your water.



2. Batch treatment

- Add 1 oz. of 5% chlorine bleach for every 200 gallons of water in the cistern.
- Treat once a week.
- Thoroughly mix bleach into the water.
- Not as good as chlorine pump because new water coming in may be contaminated by sediment at the bottom of the tank. This sediment may have high bacteria levels.
- Chlorine may cause a taste that will go away in time.

Written by: Denise Hoffman, Linda Heaton, Kim Henken and Jenny Cocanougher.

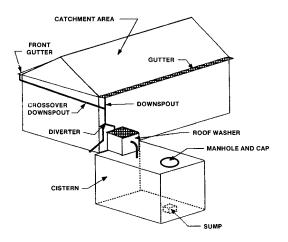
This material is based upon work supported by the Cooperative State Research, Education, and Extension Service, U.S. Department of Agriculture, under special project number EWQI-10395.

Educational programs of Kentucky Cooperative Extension serve all people regardless of race, color, age, sex, religion, disability. or national origin.

Original April 1999; Revised August 2005.

Cleaning and Disinfecting a Cistern

Always remember that cistern water is as clean as the cistern itself and the water that goes in it.



COOPERATIVE EXTENSION SERVICE

