AEN-147 Structures for Beef Cattle

Steve Higgins, Biosystems and Agricultural Engineering

C tructures for beef cattle fall into two • Categories: simple shelters and buildings. Simple shelters are used where little preparation needs to be done or can be afforded, other than to provide cattle with the simplest type of protection from wind and sunshine. Examples of simple shelters are windbreaks, shade structures, trees, and topography. Simple structures may be enough for cattle when a forage analysis indicates they are being fed a proper ration. However, winter feeding creates soil erosion, mud, compaction, and loss of vegetation due to cattle pugging and vehicle traffic. Waste of harvested forages also has to be removed and additional material has to be fed, which means greater distances must be traveled. Additionally, winter feeding has additional costs, including time, fuel, seed, and chemicals needed to renovate winter feeding areas.

Using a cost-benefit analysis, it would be hard to justify the expense of new buildings based on economic benefits gained from feed efficiency, average daily gain, or health. Nevertheless, indirect benefits can matter to producers, who count the aforementioned benefits as well as benefits obtained from ease of management, environmental compliance, and personal judgement. However, not all buildings are the same, nor is the management of them.

Livestock housing, whether simple or sophisticated, must perform the required functions. It should meet the thermal and physical needs of the animal; it should provide a place to store and feed materials without damage or loss; it should increase the performance of cattle; and, it should allow the producer to conduct all chores associated with cattle production efficiently. A building can contribute to management efficiency and animal performance, which itself is defined by productivity, health and welfare. The building should create optimum environmental conditions for cattle by providing light, air flow, appropriate flooring, space, and ventilation.

To provide shelter from summer sun but also provide the warmth of the sun in winter, the layout of the building and the location must be based on compass points. An east-west orientation of a building is usually desirable for the following reasons. It creates a maximum surface area to the south for winter warming. Sunlight is one of the cheapest and most effective disinfectants known to man. Allowing sunlight to enter the facility to disinfect surfaces is a good management practice. An east-west orientation also maximizes shade during the summer. Orienting the building based on compass points can also create optimum ventilation and save energy by using prevailing winds. Good ventilation is of paramount importance in housing, with ruminants particularly prone to respiratory ailments if good ventilation is not provided. The siting of the building should take advantage of cool summer breezes, while protecting cattle from harsh winter winds.

Flooring should provide drainage, be non-slippery, and make manure removal easy, while providing space for the animal to move, eat, drink, and lie down. The layout should allow the producer to move or separate animals for easy care and handling. The building should accommodate existing or planned equipment for the easy removal and storage of manure and bedding. Livestock waterers should be accessible to cattle, yet out of the way during manure removal, while reducing the contribution of wetness to flooring and bedding, and be easy to clean.

Buildings need to be accessible to the producer and the cattle. Ideally, a building should be located along a road near the approximate center of the operation or in the middle of the operation. Figure 1 shows four locations for a farmstead. The center of the operation "A" is the best option. It allows the producer to expand in four different directions and it provides an equal distance to each corner. The second-best locations are "C" and "D,"

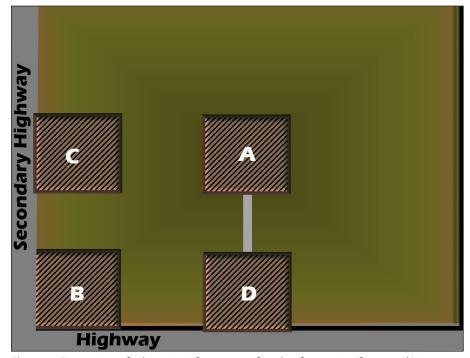


Figure 1. Four options for locating infrastructure for a beef operation/farmstead/winter-feeding area.

EX Extension Service

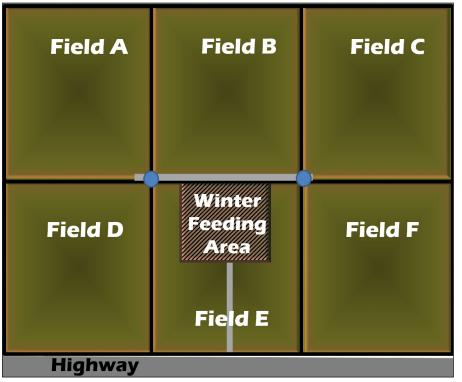


Figure 2. Layout of a centralized operation, with a lane and two watering locations at the intersection of six fields.

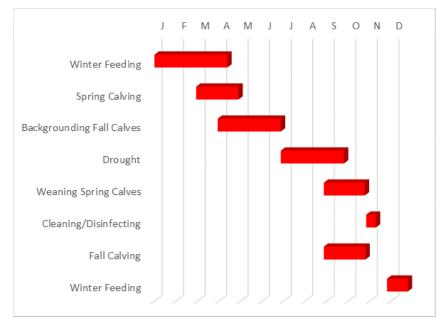


Figure 3. Building uses in different months of the year.

which are essentially the same just different highway usage. The location of a farmstead on the corner at "B" is probably the worst location. One reason is that it requires the longest distance to travel to the opposite corner. It also limits the ability to expand the operation to two directions. Lanes should be created to provide access to the fields and the buildings. Figure 2 shows how a lane allows the cattle to be moved from one field to another without going through a third. Cattle in any field can also be moved back to the winter feeding area or handling area without going through a second pasture. Watering stations can be placed at the intersections of these fields to facilitate rotational grazing and access.

- The siting of the building should allow a producer to view multiple groups of animals. Design the building and the area around it as a hub for managing an area up to 160 acres.
- The building should be designed for flexibility and possibly year-round use (Figure 3). Flexibility can be obtained by eliminating interior columns. This type of design is more conducive for removal of manure and a loose housing layout. Interior posts do provide the advantage of being able to secure panels and gates for separation and handling of groups or individuals.
- Precipitation is necessary for growing forages and crops. However, moisture or wetness around a building can cause foundation failure, rotting of construction materials, and increased maintenance costs. Therefore, drainage of surface water should be moved away from the building to maintain the integrity of the building. Gutters and downspouts are key components to handling water but these are usually omitted to reduce costs. If included, they could be used to convey rainfall to storage structures, which could then be used to distribute as drinking water for cattle.
- Contaminated runoff from areas around the building should be managed using a filter strip. Figure 4 shows a filter strip adjacent to a building with an outdoor concrete pad. This buffering area is used to create an environment that creates sheet flow, or a thin membrane of water flowing over a large area, allowing filtration and infiltration, utilization of nutrients and treatment of harmful pathogens in the runoff. This type of system does not limit production by excluding an area but instead creates an area of enhanced forage production, which can then be used to graze cattle and increase production.
- Distance traveled and the number of gates that must be opened to do daily chores should be reduced to a minimum. However, ventilation and light should not be sacrificed by building structures too close together



Figure 4. A buffer has been installed below this open concrete pad (the area on the right) to increase infiltration while at the same time filtering, absorbing, utilizing, and treating runoff.

for convenience. The systematic incorporation of feedstuffs, bedding, and manure can provide a much more efficient operation, especially where self-feeding is included in the design.

Summary

A systems approach that incorporates all aspects of animal and worker performance is needed for effective cattle buildings. Two basic purposes of buildings are to provide an optimum environment for cattle production and to assist the stockman with management. Management ease is accomplished by incorporating feed storage and handling as well as manure storage and handling. The tasks of feeding and removing manure require the greatest amount of labor and time. Adequate ventilation is needed to control heat, moisture, and contaminants.

The key to making a building contribute to the operation is perspective. If we call our buildings "barns," then what will we use them for and how will they be valued? Conversely, if we look at a building as a food production center, which it is, then we should have a better perspective on its contribution. The reality is that cattle occupy buildings that were built generations ago when we didn't know as much about the thermal and physical needs of cattle; the layout of the building was probably not designed for the efficient removal and storage of manure; the design was probably compromised to reduce cost; and the site was probably selected based more on social reasons than on engineering concepts, environmental stewardship or animal care. That type of cattle housing, where cattle occupy a man-made environment not centered around production, represents a compromise between cost, operating convenience and animal performance. We can do better. In order to provide value, a static structure must become a dynamic structure that contributes to management efficiency and animal performance, which is defined by three objectives that should always go together: productivity, health, and welfare.

MARTIN-GATTON COLLEGE OF AGRICULTURE, FOOD AND ENVIRONMENT

Cooperative Extension Service

Agriculture and Natural Resources Family and Consumer Sciences 4-H Youth Development Community and Economic Development Educational programs of Kentucky Cooperative Extension serve all people regardless of economic or social status and will not discriminate on the basis of race, color, ethnic origin, national origin, creed, religion, political belief, sex, sexual orientation, gender identity, gender expression, pregnancy, marital status, genetic information, age, veteran status, physical or mental disability or reprisal or retaliation for prior civil rights activity. Reasonable accommodation of disability may be available with prior notice. Program information may be made available in languages other than English. University of Kentucky, State University, U.S. Department of Agriculture, and Kentucky Counties, Cooperating.

Lexington, KY 40506 Revised 04-2024





Disabilities accommodated with prior notification.