





# EXPLORING CITIZENSHIP UNIT III MY CLUBS AND GROUPS

## THIS BOOK BELONGS TO: MY NAME: MY ADDRESS: MY PHONE NO.:

#### **TABLE OF CONTENTS**

		ge
Introdu	ction	 3
	-You, the Member	
	-Preparing for Meetings	
	-Conducting Meetings	
	Presiding at Meetings	
	Directing Meetings	
	Making Motions	
	Ways to Respect One Another	
Part 4	-Election of Officers	 12
	Qualification of Officers	
	Nominating Committee	
	Voting on Nominations	
	Installing Officers	
Part 5	-Committees and Committee Assignments	 14
	Types of Committees	
	Appointing Committees	
	Conducting Committee Meetings	
	Making the Committee Reports	
Append		16
<b>Project</b>	t Summary	 21

#### **ACKNOWLEDGMENTS**

This material was prepared by the Southern Regional 4-H Citizenship Literature Committee through a grant from the Coca-Cola Company.

The text for this project was developed by Robert Soileau, Sociologist, Louisiana State University, Cooperative Extension Service. Programs and educational materials of National 4-H Council; SEA-Extension, United States Department of Agriculture; and all Cooperative Extension Services of the State Land-Grant Universities are available to all persons regardless of race, color, sex, age, religion, national origin, or disability. All are equal opportunity employers.

COMMITTEE: Norma Roberts, Louisiana (Chairman); Treva Sawatski, Arkansas; Ruth Milton, Florida; Maurice Spencer, Georgia; Robert Soileau, Louisiana; and Ben Powell, Tennessee.

#### INTRODUCTION

You are about to begin the third unit in the 4-H Citizenship Project, "My Clubs and Groups."

In this unit you will learn:


- 1. To be an active group member.
- 2. To plan meetings.
- 3. To conduct meetings.
- 4. How to elect officers.
- 5. The purpose of committees and how committees work together.

This unit should be completed in one year. Turn in this project book and the project summary found in the back of this book.

Have you thought of a 4-H club or group as a small democracy? A democracy is a form of government where the people themselves have a say in making the decisions that affect them. In your club you can have a part in decision making in the same way decisions are made in a democracy.

"But," you say, "not everyone takes part in club activities. Some people sit back and let others do what needs to be done." So what does "just a member" do? No one is "just a member." Everyone has a part to play in the club or group. As a member, you can be on a committee, run for office, make a motion, and do countless other things as well. Good citizenship is learning how to work with others and learning how to make decisions, and that is what this project is all about.





Citizenship skills in getting along with people are learned through many regular activities in a club or group. Mixing at a meeting, serving refreshments, and many other activities involve leg work and individual responsibility for the good of the group. These social events give us practice in treating people with respect. Helping each person have a good time and drawing in the new members or the shy persons rather than ignoring them or pushing them out—these are citizenship responsibilities.

In growing from a child's simple acceptance of people to an adult's complicated interaction with them, we learn to respect others as persons, rather than exploit them as "things." Through 4-H, family, church, and school, you can learn that it is more satisfying to live with independent people than to dominate. 4-H experience can help you develop a sense of responsibility through common interests, rather than exploitation of one race, sex, or group by the other.

Self-government is a big responsibility of citizens in a democracy. As 4-H members serve on committees or hold office, as they elect their representatives and support them, they are developing skills for self-government and for later participation in formal political groups.

Many clubs or groups elect officers or select leaders and then sit back and watch them work. The members speak up only to complain about things they don't like, but aren't willing to do anything to help make it better. Is your club or group like this? Can you think of some ways the members could make the group better?

Things to do (complete at least one):

- Make a list of all the ways you can think of for the members of your club or group to be better members. Read your list to the members.
- 2. Write a "Member's Pledge" and use it in your club at the time officers are installed.

## PART II PREPARING FOR MEETINGS

A club or group that gets things done and enjoys being together has good leaders and plans things carefully. In order for clubs or groups to work together in planning, the leader has to help them do two things: 1) Learn enough about the members so that the club is aware of the talents and skills of each member, and 2) use group discussion so that each member can have some part in the decisions that are made.

Group atmosphere is very important. It should be friendly and informal. Every member should feel welcome and secure. It should allow the members to express their ideas without hurting others' feelings. You want your club or group members to feel free to participate, to make suggestions, and even sometimes to disagree with others. To have a strong club you must make everyone feel a part of the group.

Clubs or groups that get things done plan what they will do. The members are able to exchange ideas and plan with one another. The meeting room should be arranged so that the members are seated in such a way that everyone can be seen and heard. Chairs arranged in a circle or semi-circle work well for small groups.


Meetings are important to clubs and groups. The officers and leaders should carefully plan every detail of a meeting. Begin planning early so that every person on the program is notified and has plenty of time to prepare. If possible, give every person who attends the meeting a copy of the program or agenda or put it on a poster or on a chalk board. The following outline could be used for your club or group to follow in planning a program for the next meeting:

#### 4-H Meeting Outline


Time	Place		
Month			
Business			
Call to Order		led by	(President)
Song:			
Pledge of Allegiance		•	
to American Flag		led by	(Name)
4-H Pledge		led by	(Name)
Thought for the Day:			
Roll Call (each member a			
Reading of Minutes by			
Approval of Minutes calle	d for by		(Secretary)
Committee and/or Projec			
Reports called for by			(Club Reporter)
Old Business Discussion		led by	(President)
tems to be discussed: _			
New Business Discussion			
tems to be discussed: _			
Committees appointed (if	any needed)	:	
1(Assignm	ent)		(Member)
2(Assignm			(Member)
Announcements by	<u>(</u> Club	Leader	or Leader Chairman
Program	(Vice	Preside	ent in Charge)
A. Demonstrations:			
1(Subject	ct)	by	(Member)
2. (Subjec	ct)	by	(Member)
B. Other Programs:			
1. <i>(Subject)</i> by	(Extens	sion age	ent or other instructor
Recreation			
Song:	led	d by	(Song Chairman)
Game:	led	d by <u>(R</u>	ecreation Chairman)
Adjournment	led	d by	(President)
Community Service, if an			
Special Events, if any: _			
Project(s) to be emphasize	zed in Club M	eeting(s	) this month:
Project Groups meeting t	his month:		

When arranging a room for a meeting, you will want to properly display the flags. There are rules to follow in displaying both the American flag and the 4-H flag.


1. When displayed on a platform or stage, the American flag is to the speaker's right, and the 4-H flag is on the left.



2. When displayed on the audience's level, the American flag is on a staff to the audience's right, and the 4-H flag is on the audience's left.



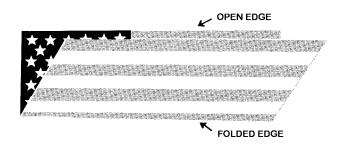
3. When displayed on a wall, the American flag is above and behind the speaker, with the blue field uppermost and to the observer's left.




After a meeting or ceremony you may need to fold the American flag. You can learn to fold the flag properly in the following way:

- 1. Hold the flag lengthwise and fold it in half. Next, continue to hold the flag lengthwise and fold it once more so that it is 1/4 the original width.
- 3. Continue to fold the flag into triangles.









4. Complete the folding with the blue and stars on top.





2. Starting at the end with the stripes, fold the flag over into a small triangle.



Things to do (complete at least one):

- Plan a club or group project on flags. Find a book on flags and teach your club or group how to display the flags in the right way.
- 2. Make a meeting checklist or rating sheet for your club. See an example in Appendix A in the back of this book.
- A skit, "The Ghost of a Dead Meeting," is in the back of this book (Appendix B). Study the skit and have your club perform it. The skit will help you learn how a meeting should be conducted.

## PART III CONDUCTING MEETINGS



When your club or group comes to a meeting they will need someone to be in charge of it. The person who presides at a meeting is referred to as chairman, chairperson, or chairwoman. Whatever you prefer to call this person, he or she will preside at your meeting. In this publication, we will use the term "chairman," which is the title approved by the National Association of Parliamentarians (NAP). They stress that the word Chairman belongs to the office the same as the title of President or Secretary.

#### A. Presiding at meetings

The main responsibility of the chairman is to conduct meetings properly. Everyone has the right to speak. For every member to have the right to speak, the chairman must insist that people receive permission before speaking. If everyone talked at once, no one would be heard and nothing could be decided. A good chairman guides his/her group in making decisions. He or she leads the group in orderly discussion to reach conclusions the majority agrees upon. A good chairman is faithful to his or her duties, understands the problems the group is discussing, and has the leadership ability to guide the group to a decision.

#### **B.** Directing Meetings

The chairman should direct the business of the meeting in an orderly manner. "Parliamentary Rules" help groups to conduct business. It is important that the chairman understands these rules.

Parliamentary procedure gives us the right way to make a motion, to second a motion, and to amend a motion. Robert's Rules of Order are the oldest and most recognized set of rules on the best ways to conduct business meetings. The rules were first printed in 1876 by General Henry M. Roberts of the Engineering Corps, United States Army. If you will follow these rules, they will help keep your group orderly and help you reach decisions with less confusion. If your chairman is fair in using these rules, both the majority and minority in your clubs and groups will be heard and respected.

The size of the group will usually determine how strictly the rules are followed. With larger groups it will be necessary to follow the rules very carefully. With small, informal groups you will need to use only the basic rules for making, seconding, and amending motions.

#### C. Making Motions

A motion is a formal way of getting an idea, proposal, or plan of action before a group. Motions are part of the orderly way of conducting a meeting. Motions call for discussion and action by the group.

- 1. How a motion is made and handled by the group.
  - a. Addressing the Chair

The member wishing to present an item of business, discuss a motion, ask a question, or give information related to the subject, must first address the presiding officer. The member will say, "Mr. President," or "Mr. Chairman," or "Madame President," or "Madame Chairman," or use a special title if he or she has one, but never use a personal name.

In small, informal groups the person who wants to be recognized will not need to stand to address the Chair. In large, formal groups the person wanting to speak will need to rise, give his or her name, and any other identification necessary so the Chair will know who is speaking. The correct way to address the Chair is, "Mr. or Madame Chairman, (your name) of (name of your 4-H club)."



#### b. Chair recognizes speaker

The chairman will recognize the person by calling his or her name, or by saying, "The Chair recognizes the person in the front row." After the person is recognized, he or she is free to speak.

#### c. Motion is made

The person recognized by the Chair makes a motion by saying, "I move that Saturday be set as the time for our 4-H party." "I move" are the proper words to use in presenting a motion or item of business.

#### d. Motion is seconded

All ordinary motions must be seconded. This is to show the group that two people want the subject discussed. A motion should receive a second soon after it is made. If it does not receive a second, the motion is dead and cannot be acted on by the group. The member wishing to second the motion does not have to be recognized by the Chair. In small groups the member wishing to second the motion does not need to stand but says, "I second the motion" or "I second it." In large, formal meetings it is proper to stand and say, "Mr. Chairman or Madame Chairman, I second the motion."

#### e. Motion is restated

Before a motion is voted on by the group, the Chair will restate the motion and then ask, "Are you ready for the question?" The motion is restated so that everyone understands before they begin discussing.

#### f. Motion is discussed

After the chairman has restated the motion, it is open for discussion. Any member of



the group has the right to discuss the motion after they receive permission from the chairman to speak. All discussion must be about the motion or the speaker can be ruled out of order by the chairman. An example of each step in the proper way to present a motion follows:

Tom Rushing: (rising) "Mr. Chairman, Tom

Rushing."

Chairman: "Mr. Rushing."

Mr. Rushing: "I move that our club set the

last Saturday in the month as Community Clean-up

Day."


Mr. Young: (without rising) "Second

the motion."

Chairman: "It has been moved and

seconded that our club set the last Saturday in the month as Community Clean-up Day. Is there any

discussion?"



#### g. Motion is voted on

After the members have discussed the motion, the chairman "puts the motion to a vote." The chairman will say, "Is there any further discussion?" The motion is then voted on. Both the affirmative (aye) and negative (no) votes must be taken. The chairman will say, "All those in favor of the motion (the motion is restated) say "aye." All those opposed say "no."

If the vote is close, the chairman may call for a count. The Chair will then ask members to stand or raise their hands and count them.

#### h. Results are announced.

After the vote has been taken, the chairman will then announce the results. The chairman may say "The 'ayes' have it, and the motion is carried," or "The 'nos' have it, and the motion is lost." Once the results have been announced by the chairman, the group can deal with another motion or other matters of business.

#### D. Ways to Respect One Another

In addition to knowing how to make and amend motions, there are some rules of courtesy members should follow in every meeting.

- Only one subject or item of business can be before the group at one time. No new item of business can be introduced or discussed until the one being discussed is voted on.
- 2. Every member of the group has an equal right to speak and be heard.
- The will of the majority must be carried out, but the rights of the minority must also be protected.
- Every member has the same rights as any other member. Every member can introduce a motion, debate a motion, and vote on a motion.
- The business and discussion should follow good rules of courtesy. Before you speak you should receive permission from the Chair. Do not talk to other members when someone else has the floor.

Things to do (complete at least one):

- Invite a person to your group to speak on parliamentary procedure. Ask the person to speak on making and disposing of motions, ways to amend motions, and the various kinds of motions. Have your leader make out a simple test after the talk and let the members take the test. Afterwards, have a club discussion on what you have learned.
- 2. Plan a mock meeting in which members of your group rotate in presiding. Appoint someone as parliamentarian (your adult leader), then let members of the group practice making motions. In this way you can have fun while you sharpen your skills in both presiding over a meeting and making motions.

#### PART IV ELECTION OF OFFICERS

The election of officers is important in every 4-H club or group. Clubs or groups are made up of people with different ideas and abilities. The only way to get things done is for someone to lead. Every club or group needs leaders, and a good way to get leaders is by electing them.

#### A. Qualification of Officers

Before officers are elected, your group should spend some time discussing the things you are looking for in your leaders. You might want to think about such things as regular participation, experience in the club or group, ability, and willingness to serve as an officer.

By setting standards for officers, your group can avoid a popularity contest in the election of officers. The best leader for your club or group might not be the most popular person or the best athlete.

#### B. Nominating Committee

Most 4-H clubs or groups elect a president, vice-president, secretary, treasurer, and reporter. Usually a 4-H club or group will have a constitution and by-laws that tell you how to go about electing officers.

The method that is used most often is the *nominating committee*. A nominating committee can be either elected by the group or appointed by the president. The nominating committee will nominate one or more persons for each office in the club or group.

When a meeting is called to elect officers, the nominating committee will present the names it has selected for election by the group. Before the names presented by the nominating committee are voted on, the chairman will ask for nominations from the floor. This means that



any member has the right to nominate someone other than the ones presented by the nominating committee. Remember, nominations do not require a second, and a member may nominate only one candidate for each office.

Any member can offer a motion to close the nominations. A motion to close the nominations requires a two-thirds vote of those present and voting.

#### C. Voting on Nominations

Your club or group will probably decide for itself what method of voting it will use to elect officers. Usually the by-laws will fix the percent of vote necessary for election to office. If there are no rules for you to follow, you can use one of several methods. Your chairman may call for a show of hands, a standing vote, or a secret ballot to decide who the officers will be. In this case a simple majority will elect a person. Usually, when more than one officer is being voted on, the names are voted on in the order in which they were presented to your group.

#### D. Installing Officers

Newly elected officers are usually installed at a special meeting. Through a special program, the officers are called before the group and the outgoing chairman, 4-H agent, or special guest reads the requirements for the office to the newly elected officers. The person reading the requirements asks each officer if he or she understands the duties of the office to which they are elected, and if they will accept the responsibilities of the office. This should be a time when all members pledge their support to the newly elected officers of their club or group.



#### Things to do:

- After your 4-H club has elected officers, plan an installation ceremony. Find out how other clubs or groups install officers. Ask your leader to help you plan the installation ceremony. (See Appendix C for an example.)
- 2. Clubs need rules to guide the members in their activities. Write a set of rules for your 4-H club. (Rules are sometimes called a *constitution.*) Choose a name for the club, then write the rules that will govern your club. The rules will include the number of officers and their duties, the committees needed, how often the club will meet, etc. When you have finished writing the rules, ask for a club meeting to discuss them. If the members approve, ask them to officially adopt the rules for your club. (See Appendix D for a sample constitution.)

## PART V – COMMITTEES AND COMMITTEE ASSIGNMENTS

Every 4-H club or group appoints committees that help do special things and keep members involved and active.

#### A. Types of Committees

There are two types of committees: standing committees and special committees.

- An example of a standing committee is a membership committee. Standing committees are appointed to carry out a specific part of the regular work of the group.
- 2. An example of a special committee is an awards committee. Special committees are appointed for a special purpose.

#### B. Appointing Committees

The President of the club will usually appoint the committees. He or she may do this after talking with other officers in the club.

#### C. Conducting Committee Meetings

Committees are never very large in numbers. This allows members to have a better opportunity to share their ideas with the other committee members. Although committee meetings are informal, they should have an order of business to discuss, and they should be led by a chairman.

#### D. Making the Committee Report

Every committee will want to reach some decision about the things it was asked to do. After the committee has reached a decision, it will want to report to the club or group. The report can be either written or oral. The committee will usually be told by the officers what type of report to present. Before the report is presented, all members of the committee should be able to see or hear the report. After the report is presented it should be acted on by all members of the organization.

Things to do (complete at least one):

- How well does your club or organization use committees? Does it have standing committees like a membership committee, a fundraising committee, or a social committee? Does it appoint special committees like a study committee to find and report special information, or a food committee to buy food for a club social event? Make a list of the standing committees in your club and their duties.
- Study your club membership to see how many members are on committees. If every member of your club is not on some committee, present the information to your club president or leader and ask them to involve more members.

#### References

Adventures in Citizenship: A Leader's Handbook, Charles Freeman, National 4-H Council, 7100 Connecticut Avenue, Chevy Chase, MD 20815. Robert's Rules of Order, General Henry M. Roberts, with a Guide and Commentary by Rachel Vixman.

#### PART VI – EXPANDING YOUR LEADERSHIP AND ORGANIZATION SKILLS

The way meetings are conducted varies greatly with the type of organization and the amount of detail necessary for the group to function. Visit some other groups or clubs to learn how they operate. If you need help making arrangements, ask your parents, 4-H club leaders, or teachers. After your visits, describe the differences and similarities in the ways meetings are conducted in these groups and in your 4-H club.

Name of Club	
How was it similar to the 4-H club?	
How did it differ from the 4-H club?	
Name of Club	
How was it similar to the 4-H club?	
How did it differ from the 4-H club?	
Name of Club	
How was it similar to the 4-H club?	
How did it differ from the 4-H club?	

#### **APPENDIX A**

#### Meeting Evaluation Form

Every 4-H club should strive to be well-organized, to plan and carry out meetings in an orderly manner, and to provide an opportunity for every member to take an active part. A committee can be appointed by the club president to help determine ways in which the meetings can be improved. The checklist below may help.

Items to Check		Oct	Nov	Dec	Jan	Feb	Mar	Apr	May	June	July	Aug
Meeting called to order on time.												
Meeting closed at a definite time.												
Meeting room ready, seats arranged for comfort of members.												
Program planned in advance of meeting.												
5. Program participants prepared.												
Devotional, 4-H Pledge, and Pledge of Allegiance included.												
7. Parliamentary procedure followed.												
8. Short, snappy business session.												
9. American and 4-H flags displayed.												
10. Recreation well organized.												
11. Every member of the club particpated in the meeting.												
12. Committee reports and announcements brief and well organized.												
13. Instruction (program) well planned.												
14% of members participated in program.*												
15. Conduct of members showed courtesy for others.												

<sup>\*</sup>If the monthly plan includes member participation in a talk meet, demonstration, poster program, etc., a goal percent of members participating can be established for the club to work toward.

#### **APPENDIX B**



### THE GHOST OF A DEAD MEETING

by Treva Sawatski Former State 4-H Agent, Arkansas

President: Well, I guess it's time to get started

with the meeting. We're already about 20 minutes past the time. We'll

have a song led by the song leader.

Song Leader: I don't know what to sing, and I can't

remember any of the 4-H songs

without my book.

Ghost: The president should see that all meetings begin and close at the

times the group has decided on. The president should have a picture of the work of the club at all times and should work directly with those who are supposed to give the program for

the meeting. The song leader should have a song picked out and ready to

lead.

President: Since it's getting late, and there's no

one here from the county Extension office, let's just skip the ritual this

meeting.

Ghost: A lost opportunity. Club members

should express loyalty to their group and keep their purposes before them. The president should always try to be on time and conduct each

meeting in an orderly manner.

President: The secretary will read the minutes

of the last meeting.

Secretary: I couldn't come last time so Anne

Belle took the minutes, and she

forgot to bring the book.

Ghost: Hm-m-m. She didn't even bother to

get the book from Anne Belle. The secretary should always try to be present and take careful minutes. It's almost as important for her to get

the book to the meeting as herself.

President: How much money do we have from

the pie supper and cake walk?

Treasurer: I don't know just how much. I think

the main leader knows.

Ghost: It is important that all finances be

kept up with by the officer in charge of that responsibility, and that accurate reports be given to the club when requested. The club bank account should be changed to the

new officer after election each year.

President: Is there any unfinished business?

4-H'er: We talked all meeting last time and

never did decide what kind of

refreshments to have at the Christ-President: We were going to divide up into different groups to talk about our mas party. projects, but it's getting late. So, are Ghost: A president should think about there any other programs or busispecial problems to bring up at a ness to be presented to the club? meeting and make notes of them. Carolyn, are you and Joe ready to The secretary should give the give your demonstration? president a list of unfinished business. The president should not allow Ghost: The president didn't even find out if a meeting to run on and on with the program was prepared. discussion when a committee can be appointed to decide on the matter. 4-H'er: (Getting up and putting on coat.) I move that we adjourn. 4-H'er: What about that meeting that some of us are supposed to attend? Ghost: Any member should be recognized by the chair before taking the floor. President: Oh, yes, I got a letter from the Extension office; but I don't know President: The motion to adjourn has been where the letter is, and I can't made and seconded. All in favor say remember much about it. "aye." The meeting is now adjourned... just a minute, everyone. Ghost: It is very important that all com-Who will get up a demonstration for munications concerning the club be next time, and who will see about brought before the club at the first getting the clothing project started? possible opportunity. Ghost: There has already been a time in the President: Are there any visitors who wish to meeting when all business should join? Will the secretary please give have been brought up. At the close the three boys in the back of the of a meeting the members should room some enrollment cards? feel a club "togetherness" and a spirit

Secretary: Oh, I forgot the cards. They are somewhere at home.

#### **APPENDIX C**

#### 4-H OFFICER INSTALLATION

Members' Parts - Leader and Officers Property - Five clover parts made from construction paper (4 leaves and stem).

The leader may be the outgoing president, the adult leader, or another selected person. The leader should call the name and office in this order: President, Vice-President, Secretary-Treasurer, Publicity Chairman, Program Chairman. Ask each to step forward as his or her pledge is read. He should respond when asked and return to his place at your left. As each answers, he should be given a portion of a green paper clover (4 leaves and stem).

#### Leader-

Leadership ranks high among our many rich heritages. It has come to us through the memory of accomplishments by some of the great pioneer men and women - George Washington, Benjamin Franklin, Thomas Jefferson, Dolly Madison, Abraham Lincoln, and Susan B. Anthony, to name a few.

Through their leadership, they have given us our freedom which, unfortunately, we often take for granted. To take this heritage of freedom for granted is the first step toward losing it. Through good leaders, we can preserve it.

Good leadership is blessed with many qualities, qualities which we can develop through serving as leaders in our 4-H club. Now, I will ask those who have been elected to lead our club as officers this year to come and stand to my left as I call your name.

(Name), as President of our club for this year, do you pledge your "Head" to clearer thinking that will lead us in paths of service to our schools and community, in paths of knowledge so we can learn new skills, and in paths of fun so that we will enjoy meeting together? If so, answer "I do."

(Name), as Vice-President of our 4-H club, do you pledge your "Heart" to willing and loyal service to our club? Will you serve as a strong right arm to our President, and perform your duties faithfully? If so, answer "I will."

(Name), as Secretary-Treasurer (call both names if two are elected for separate offices) of our 4-H club, do you pledge your "Hands" to larger service as you keep the records of our meetings and perform the duties of your office? If so, answer "I do."

(Name), as Publicity Chairman, do you pledge your "Health" to better living through 4-H club work so that all people will know the benefits of our 4-H club? If so, answer "I do."

(Name), as Program Chairman, do you pledge to help us learn more about our club, our community, and our country through well-planned programs throughout the year? If so, answer "I do."

Each of you has been given a part of a 4-H clover. No part can stand alone, but you must all work together to give life to the clover.

As members of the (Name) 4-H Club, we also pledge ourselves to help you to perform the duties of your offices and to live up to our club pledge.

All stand and repeat the 4-H Pledge in unison.

#### I Pledge

my <u>Head</u> to clearer thinking, my <u>Heart</u> to greater loyalty, my <u>Hands</u> to larger service, and

my <u>Health</u> to better living for my Club, my Community, my Country, and my World.

(All may be seated.)

#### **APPENDIX D**

#### CONSTITUTION and BY-LAWS



(Name of Your Club)

Article I Name and Purpose

Section 1. The name of this organization shall be
Section 2. The purpose of this organization shall be
Article II Membership
Section 1. Membership shall consist of
Section 2. Members must
Article III Officers
Section 1. The officers of this organization shall be
Section 2. The officers of this organization shall be elected (when and how)
Section 3. The duties of the officers shall be
Article IV Meetings
Section 1. The members of the (Name of Club) shall meet
<u>Section 2.</u> A majority of the membership shall constitute a quorum (the number of members required to be present in order for the club to conduct business).
Article V Amendments
Section 1. This constitution may be amended by a (number required) vote of the members.
**************************************
The By-laws contain all the other standing rules of such importance that they should be placed out of the power of any one meeting to change. These should also be divided into Articles and Sections.
I hereby certify this to be a true and accurate copy of the Constitution and By-laws adopted by and for the
Date
APPROVED: Date

#### "MY CLUBS AND GROUPS"

#### PROJECT SUMMARY

\\ame		Address		
			Years in 4-H	
Years in Citiz	enship Project	Name of 4-H	Club or Group	
My Goals:				
1. You, The N	Member			
What I	did			
What I	learned			
How I	shared my knowledo	ge with others		
2. Preparing	For Meetings			
What I	did			
What I	learned			
How I	shared my knowledo	ge with others		

3. Conducting Meetings	
What I did	
What I learned	
How I shared my knowledge with others	
4. Election of Officers	
What I did	
What I learned	
How I shared my knowledge with others	
5. Committees and Committee Assignments	
What I did	
What I learned	
How I shared my knowledge with others	
Additional club and group activities in which I have	
<b>.</b>	

#### Citizenship in Other 4-H Projects

Citizenship responsibilities in earning and spending, and in many other areas of life, are practiced through 4-H projects. These are a central part of your 4-H experience. Learning to sew or build a birdhouse is not citizenship education in itself, but there are citizenship responsibilities that go along with learning such skills. These skills can be used to help you and others. You can help yourself by:

- · Broadening your interests and knowledge.
- Developing self-confidence and self-discipline.
- Developing an awareness of job opportunities.
- · Learning how to make intelligent decisions.
- · Getting pleasure from interesting activities.

At the same time, you can help others by:

- Standing on your own feet and being less dependent.
- · Serving family and friends through project skills.
- Helping younger members learn.

#### Additional Citizenship Units

Good citizenship involves more than understanding and participating in government. Good citizenship is important in relationships with your family, friends, and neighbors. Good citizenship is important to your 4-H Club and other organizations you belong to. It means understanding and appreciating yourself and your heritage, and having the same respect for other people and their heritages.

The citizenship project is made up of a series of seven units. You have probably used some of these units in previous years, and you may take the other units in the future.

The citizenship project consists of the following unts:

Unit 1 Me, My Family, and My Friends

Unit 2 My Neighborhood

Unit 3 My Clubs and Groups

Unit 4 My Community

Unit 5 My Heritage

Unit 6 My Government

Unit 7 My World



#### 4-H PLEDGE

The 4-H Pledge is an outline for the 4-H Citizenship Project. Citizenship education through 4-H should provide three-fold learning–knowing, feeling, acting.

#### I Pledge

My Head to clearer thinking

Understanding –using our heads for clearer thinking, getting information, and understanding issues.

My Heart to greater loyalty

Attitudes – using our hearts to appreciate our rights and feel our responsibilities.

My Hands to larger service, and

My Health to better living for my Club, my Community, my Country, and my World.

Skills – using our hands and healthy bodies and minds to put into practice what we understand and feel we should do.

#### 4-H CITIZENSHIP PLEDGE

We individually and collectively pledge our efforts from day to day to fight for the ideals of this nation.

We will never allow tyranny and injustice to become enthroned in this, our country, through indifference to our duties as citizens.

We will strive for intellectual honesty and exercise it through our power of franchise.

We will obey the laws of our land and endeavor increasingly to quicken the sense of public duty among our fellowman.

We will strive for individual improvement and for social betterment.

We will devote our talents to the enrichment of our homes and our communities in relation to their material, social, and spiritual needs.

We will endeavor to transmit to posterity this nation, not merely as we found it, but freer and more beautiful than it was transmitted to us.